





With our Panelift® Icon™ you get all the best features of Panelift® (see page 4), but you'll also enjoy many of our exciting enhancements, such as our unique Auto-Lock wireless technology – it automatically locks your garage door with a heavy duty locking bolt, giving you peace-ofmind knowing your home and family are kept safe and secure. You also get a longer, 10 year Total Confidence Warranty*, quieter operation and a wider range of colours and profiles to choose from. Discover more of our lifestyle technology options on page 7.



Add a **wireless safety beams** to stop and reverse your door if it is obstructed while closing



The stunning sheer lines of a new Aussie icon.

Designed to integrate with and complement the clean, flush lines of modern homes, our new Panelift® Icon™ Sheer Panel Series provides home owners with a range of modern sheer face options. Choose from a broad range of colours in fire resistant aluminium composite to create a floating, seamless appearance. Aluminium composite delivers a bold metallic finish, for incredible visual appeal.

Sheer panel favourite colours



Paneliff® Icon™ Sheer Panel options require a Colorbond® rebate colour to be chosen to match or contrast your choice of sheer panel colour



Paneliff® doors we set the standard for strong, safe and reliable operations are been the go-to garage door discerning homeowners have depended on for years.

Our Panelift® range fits beautifully within the traditional elegance of home design. You have an extensive choice of popular colours and a range of profile options that will transform the outward appearance of your garage door to an expression of your inner style. These doors are legendary.

The tried and tested features of Panelift® have performed day in day out for homeowners for years, including our smooth and quiet custom-designed door guides for optimal operation, our pinch-free finger safe panels, and our Colorbond® steel finishes. Panelift® or Panelift® Icon™? See page 7 to explore and compare the features.



Add **insulation** to your Panelift® or Panelift® lcon[™] door to help regulate the temperature in your garage and create a quieter space.
(See page 10)



When you purchase a B&D garage door and opener together, register your warranty online, and maintain regular servicing, your Panelift® or Panelift® lcon™ door is eligible for our 10 Year Total Confidence Warranty* (Standard Panelift® and Panelift® lcon™ warranties are 3 and 5 years respectively – visit **www.bnd.com.au** for full details)









Classic colours - our best sellers

For those who like to create a traditional feel to their favourite space, surround yourself in our stellar collection of colours on pages 8 and 9. Unleash the designer in you with over 60 distinctive colour options, including beautiful timber looks, to create a garage door that will lift you through all of life's daily ups and downs.



COLOURBOND® DOVER WHITE®



COLOURBOND® BALSALT®





KNOTWOOD™ BLACK WULNUT





TIMBER COAT™ MERBAU

POPULAR COLOUR & FINISH OPTIONS ON PAGES 8-9





Explore.



Panelift[®] Icon[™] or Panelift[®]? That's the question!

Let us help you find the right answer.

Over the next few pages you can decide on the features you're looking for, the most suitable panel profile (door design) to fit your home's style, and you can choose from over 60 on-trend colours to help transform your B&D garage door to a wonderfully fashionable feature.

Once you've made your decision on the features, profile and colour you are looking for, you're just one quick step away from being ready to order your beautiful new B&D door. Just choose the security options you would like and you're all set to say hello to the greatest garage door in Australia.

Today's busy lifestyles are pretty demanding. Our smart phone technology is designed to help take some of the stress out of our daily bustle. Check out the incredibly helpful Smart Automation Solutions you can add to your Panelift® door to make life a little easier. (See page 11)



Step 1: Discover features

	STANDARD WARRANTY	Panelift® Icon™	Panelift®	
Warranty	Constructed with components and finished with paint colours you can trust.	5 Years	3 Years	
,	when purchased with a B&D opener	✓	✓	
	PINCH FREE HINGES Safety inside and out, protecting you and your family. Hinges are concealed within panel.	✓ ·	✓	
	GUIDES Custom designed guides allow door to run easily and smoothly during operation.	✓ ·	✓	
	AUTO-LOCK Keyless technology, remote controlled, for enhanced security.	✓	OPTION*	
	STAINLESS STEEL CABLES Corrosion resistant stainless steel cables which deliver long-lasting performance in all conditions.	✓	×	
	SMOOTH TRACK TM Twin wheel system, that provides even quieter operation.	✓	×	
	360° PERIMETER SEALS Prevent dust and leaves from entering garage.	✓ ·	×	
	SPRING CYCLES For ongoing reliability and peace of mind.	20,000 (+30,000 option*)	10,000	
	TALL DOOR OPTION Doors suit larger range of opening heights.	Up to 3.99m high (depends on profile)	Up to 3.415m	
Luxe DESIGN™ & Sheer Panel	MORE COLOURS & FINISHES* Even more options to create a stunning door	✓	×	

Step 2: Explore colour



Colerbond Most loved



Colerbond New COLORBOND® steel Matt

Appealing to design-conscious consumers, architects and builders alike, COLORBOND® steel Matt is a durable and contemporary finish for creative home and building designs that dramatically diffuses light for a subtle yet compelling effect.



^{*}A surcharge applies to these colours

Colerbond



USE OUR ONLINE VISUALISER

Our interactive B&D Design Centre takes the guesswork out of choosing a garage door to match your home's external facade. Upload a photo of your existing home, select the size, model and colour of your B&D garage door. Visit www.bnd.com.au to start designing!





For full range of Alpolic and Alucobond fire resistant rolled edge panels visit **bnd.com.au**Sheer Panel Paneliff® Icon™ options require a Colorbond® rebate colour to be chosen to match or contrast your choice of sheer panel colour

KNOTWOOD

 $Knotwood^{\intercal} is a high quality wood grain finish which boasts the natural beauty and warm textured feel of timber. Knotwood^{\intercal} is only available on Seville, Turino & Madrid designs. A surcharge applies to these colours.$



Timber Coat.

Choose from six great hard-wearing finishes, specially developed to provide the natural look of timber on high quality steel. Timber Coat™ is only available on Modern and Modern Straight Line designs. A surcharge applies to these colours.



The COLORBOND®, Luxe Design™, Knotwood™ and Timber Coat™ steel colours shown here have been reproduced to represent actual product colours as accurately as possible. However, we recommend checking your chosen colour against an actual sample of the product before purchasing as varying light conditions and limitations of the printing process may affect colour tones. COLORBOND® and ® colour names are registered trade marks of BlueScope Steel Limited. B&D recommends you consult a mobile showroom, or visit your local B&D Accredited Dealer to view a sample. *A surcharge applies to these colours.

Step 3:

Explore profiles

Distinctive flat panels that deliver a minimalist modern look and maximum street appeal.



Nullarbor Woodgrain Textured



Nullarbor Woodgrain Smooth

- (only available on 🐽 Paneliff Icon

N.B Textured pattern is slightly different depending on manufacturing location. Grange and Statesman - embossment sizes vary slightly depending on manufacturing location. The process of roll forming steel may cause irregularities in our Nullabor Smooth surfaces, which can be highlighted under certain lighting conditions and view points.

MODERN STRAIGHT LINE Clean, sharp lines for a fresh modern look suited to a range of home styles.



Seville

Available in Smooth and Woodgrain Textured finishes



Turino – (only available on 🐵 Paneliff Icon.) Available in Smooth and Woodgrain Textured finishes



CLASSIC Timeless geometric patterns that bring the best out of your home.



Statesman

Available in Smooth and Woodgrain Textured finishes



Available in Smooth and Woodgrain Textured finishes



Available in Smooth and Woodgrain Textured finishes 'Not available in Cottage Green

Sheer Panel Configurations


Select a look that appeals to your own design and taste.



25:75 (Left Or Right Hand Side)







6 Per Panel



N.B Sheer Panel: Max Height 3000mm. Max Width 5500mm. No Windows or tapers possible.

Windows

We have a window for your style of home. Windows are available on all Panelift® Icon™ designs and only available on Panelift® Classic designs.

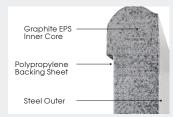
STATESMAN / FEDERATION WINDOW DESIGN								
Stockton	22		22	22	22	23		22
Plain	N	/		N	N	N	N	

GRANGE WINDOW DESIGN				
Stockton	555555	88888	555555	22222
Plain				



Statesman with Stockton windows

Step 4: **Upgrade options**



INSUL-SHIELD™

If you live in a busy area or use your garage for more than parking your vehicle, we strongly recommend you add our Insul-Shield™ insulation. Acting as a two-way noise barrier for a noticeably quieter garage, Insul-shield also assists with keeping your garage warmer or cooler.



WIRELESS SAFETY BEAM

If you have young children or pets, safety beams provide added safety and security. If the beam is broken while the door is closing it will automatically stop and reverse. B&D® always recommend the use of safety infra-red beams on all automatic garage doors.



EMB-A-SEAL™

 $\operatorname{Emb-A-Seal^{\operatorname{TM}}}$ fills the gaps around the door, acting as an effective barrier against dust, sand or leaves entering the garage, creating a cleaner environment. This is particularly important when the garage is used as a living area.

HIGH WIND PROTECTION



STORM-SHIELD™

The B&D Storm-Shield™ Wind Rated Sectional Door has been specifically designed for use in cyclone affected areas in Australia. Engineered for Region C, Terrain Category 2, Wind Classification up to C2. Independently tested and certified by NATA accredited agencies.

Step 5:

Select your automation



Australians have trusted B&D's garage door automation products for decades. Our latest Controll-A-Door® range builds on our rich heritage by combining smooth and reliable operation with a range of features that help protect your family and belongings.





Controll-A-Door® Smart	Controll-A-Door® Secure
~	✓
✓	✓
✓	✓
1100N	1100N
(Optional)	×
✓	(Optional Upgrade)
	Smart



Both Controll-A-Door options include: 2 x Premium Remote Controls and Wall Mount Remote Control.

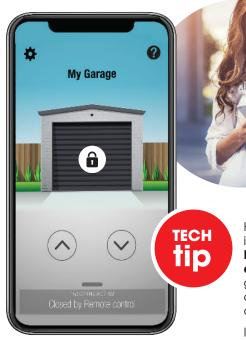
PROTECTED BY

SAFE LOCK

Secure what matters most with Safe Lock.

A mechanical lock built into the track that runs along your ceiling. Designed to engage if an intruder attempts to force your door open.

Smart Phone. Control



Have you ever left the house in the morning and thought, "Did I remember to close the garage door?". Monitor and control your garage door while you are at work or even on holidays from your compatible smart phone*.

It is available as an optional accessory with the opener.

Unleash the power of your door with Smart Phone Control



CUSTOMISATION

The B&D® App can be customised to suit your lifestyle. From partial opening modes to restricting door access times, your protection and security is a priority.



ACTIVITY LOG

You can view usage history on the App so you know who has operated your garage door and when.



YOUR SILENT ALARM

The B&D® App features real time notifications alerting you whenever your door is operated, opened for an extended period of time or when your opener is in need of a service.



B&D® REPRESENTATIVE:

TERMS & CONDITIONS

- a) Panelift® Icon™ doors, in residential applications, are covered by a 5 year warranty, conditional on correct care guidelines, as recommended in the Paneliff® Icon™ door handbook, Paneliff® doors, in residential applications, are covered by a 3 year warranty, conditional on correct care guidelines, as recommended in the Panelift® door handbook. Full details of the warranty are available from www.bnd.com. au. Warranty only applies to doors purchased and installed in Australia or New Zealand. Warranty only valid if warranty conditions are met.
- b) All B&D Controll-A-Door $^{\! \otimes}$ openers feature a full 7 year/20,000 cycle, on site warranty on the opener, including labour to repair. Opener must be installed by an approved B&D dealer. 12 month warranty on transmitters. LED's and batteries excluded. Full details of the warranty are available from www.bnd.com.au. Warranty only applies to openers purchased and installed in Australia or New Zealand. Warranty only valid if warranty conditions are met.
- c) The company reserves the right to make changes or improvements to the products or accessories without notice and without incurring any obligation to make similar changes or improvements to goods previously ordered. Specifications subject to change without notice.
- d) Details correct at date of publication.

B&D Doors & Openers is a division of B&D Australia Ptv Ltd. ABN 25 010 473 971 © 2016 B&D Australia. Dulux is a registered trade mark of DuluxGroup Australia Ptv Ltd. B&D Doors & Openers, B&D, Paneliff® & Controll-A-Door are reaistered trade marks. Storm-Shield & Insul-Shield are trade marks of B&D Australia Pty Ltd.